## Door Styles

Kitchen Kompact, Inc. 911 E. 11th St. (47130) P.O. Box 868 Jeffersonville, IN 47131-0868 TEL: 812/282-6681 FAX: 812/282-7880 www.kitchenkompact.com

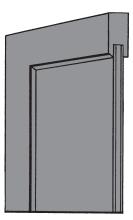


**Glenwood and Warmwood:** Shaker style door frames are made of solid beech mortised and tenoned. The recessed plywood insert is three-ply with a rotary cut hard maple veneer. Face frames are built using a mixture of solid beech and sycamore. Drawer heads have routed finger pulls.

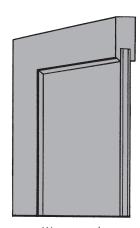
**Bretwood and Mellowood:** Door frames are mortised and tenoned construction of solid hard maple. The recessed plywood insert is three-ply with a rotary cut hard maple veneer. Drawer heads have routed finger pulls.

**Chadwood:** Solid Appalachian oak frames are joined by mortise and tenon. The recessed plywood insert is three-ply with a rotary cut red oak veneer. Drawer heads have routed finger pulls.

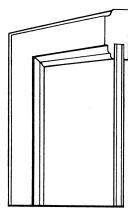




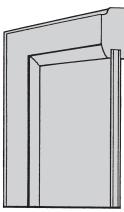




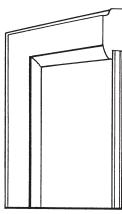
Warmwood



Chadwood



Bretwood



Mellowood

### Wall Cabinets

Kitchen Kompact, Inc. 911 E. 11th St. (47130) P.O. Box 868 Jeffersonville, IN 47131-0868 TEL: 812/282-6681 FAX: 812/282-7880 www.kitchenkompact.com



**Frames:** All frames are built of solid 3/4" hardwoods. Each rail is kiln-dried, joined by mortise and tenon, then glued for added strength.

**End Panels:** End panels are wood veneered, 1/2" thick engineered wood core plywood, fastened to front frame with tongue-in-groove construction.

Backs: 1/8" hardboard recessed in sides.

**Tops & Bottoms:** 3/16" hardboard dadoed into sides, interlocked into hanging rails of all wall units, and secured with an adhesive for added strength.

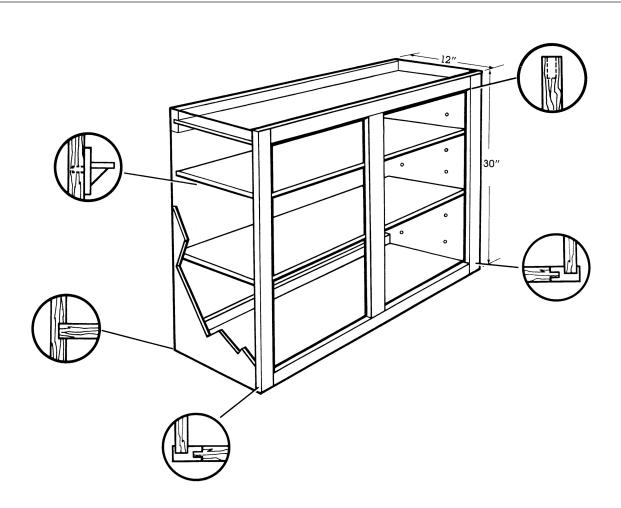
Hanging Rails: Solid wood, 3/4" x 2-5/8", located at top and bottom.

**Shelves:** All wall cabinets feature adjustable shelves. A selection of six different heights is built into each 30" high and taller wall cabinet. On 2-door wall units, the center 3" stile is used for center support of adjustable shelves. It is recommended that a 1/4" hole be drilled in the back for additional center support. The extra shelf clip is provided. Shelves are 1/2" engineered wood, with rounded front edge and printed wood grain.

**Hardware:** Chadwood, Bretwood, Mellowood, Glenwood and Warmwood feature concealed self-closing hinges — no door pulls included.

**Finish:** A 4-step process is applied to the exterior finish of all Kitchen Kompact cabinets: Stain, Sealer, Sanding, and Catalyzed Top Coat. This finish is resistant to household chemicals such as water, beverages, mild acids – even nail polish.





## Base Cabinets

Kitchen Kompact, Inc. 911 E. 11th St. (47130) P.O. Box 868 Jeffersonville, IN 47131-0868 TEL: 812/282-6681 FAX: 812/282-7880

www.kitchenkompact.com



**Frames:** All frames are built of solid 3/4" hardwoods. Each rail is kiln-dried, joined by mortise and tenon, then glued for added strength.

**End Panels:** End panels are wood veneered, 1/2" thick engineered wood core plywood, fastened to front frame with tongue-in-groove construction.

Backs: 1/8" hardboard, recessed in sides.

Bottoms: 3/16" hardboard dadoed into sides and power nailed into

supporting strips.

**Hanging Rails:** Solid wood, 3/4" x 1-1/2", located at top.

Corners: Wood blocks glued and power nailed.

Toe Kick: 3/4" pine.

**Shelf:** 1/2" engineered wood 11" deep dadoed into sides, with rounded front

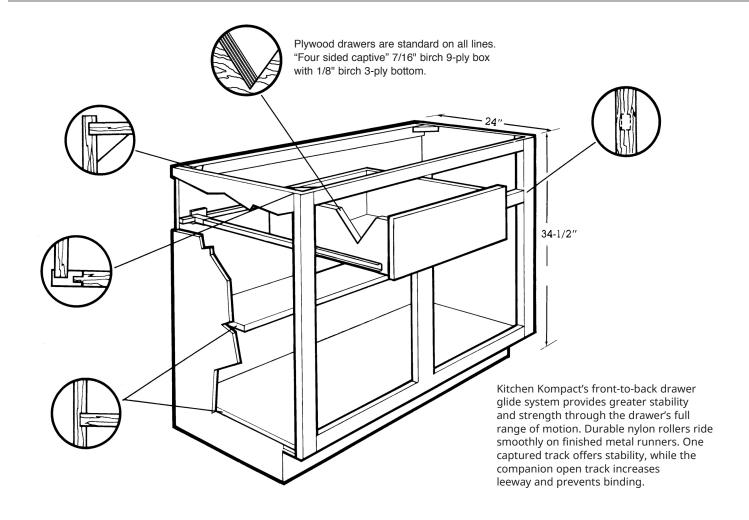
edge and printed wood grain.

Hardware: Chadwood, Bretwood, Mellowood, Glenwood and Warmwood

feature concealed self-closing hinges — no door pulls included.

**Finish:** A 4-step process is applied to the exterior finish of all Kitchen Kompact cabinets: Stain, Sealer, Sanding, and Catalyzed Top Coat. This finish is resistant to household chemicals such as water, beverages, mild acids – even nail polish.







Kitchen Kompact, Inc. 911 E. 11th St. (47130) P.O. Box 868 Jeffersonville, IN 47131-0868 TEL: 812/282-6681 FAX: 812/282-7880

www.kitchenkompact.com



**Frames:** All frames are built of solid 3/4" hardwoods. Each rail is kiln-dried, joined by mortise and tenon, then glued for added strength.

**End Panels:** Not required unless cabinet is used at the end of a run.

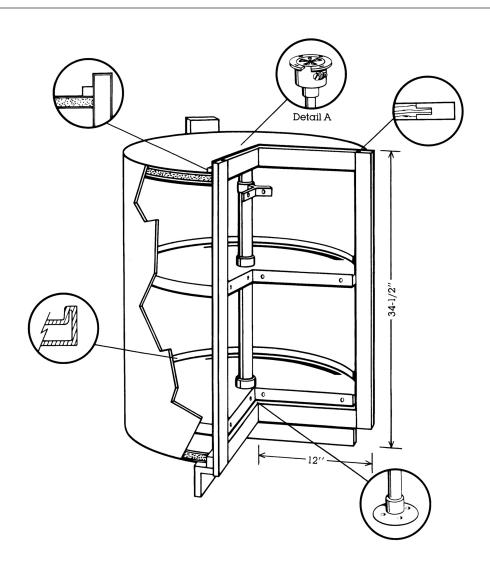
Toe Kick: 3/4" pine.

**Shelf:** Double-walled high impact polystyrene shelves have internal struts for maximum strength.

**Hardware:** Engineered with an adjustable mechanism (detail A) for aligning the vertical and rotational position of cabinet doors within the cabinet frame. The nylon gear and cam mechanism requires no lubrication.

**Finish:** A 4-step process is applied to the exterior finish of all Kitchen Kompact cabinets: Stain, Sealer, Sanding, and Catalyzed Top Coat. This finish is resistant to household chemicals such as water, beverages, mild acids – even nail polish.





# ADA Accessible Cabinets

Kitchen Kompact, Inc. 911 E. 11th St. (47130) P.O. Box 868 Jeffersonville, IN 47131-0868 TEL: 812/282-6681 FAX: 812/282-7880 www.kitchenkompact.com



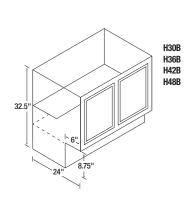
Kitchen Kompact offers 32-1/2" high base cabinets to help comply with ADA (Americans with Disabilities Act) requirements. Such cabinets are especially important for multi-family projects subject to HUD and FHA funding. Kitchen Kompact will only provide ADA accessible cabinets on multi-family projects where the ADA accessible cabinets are 10% or less of the entire project. These cabinets are special order and are available in all door styles. Please allow a minimum of two weeks for delivery. Price is plus 15% over standard base cabinet.

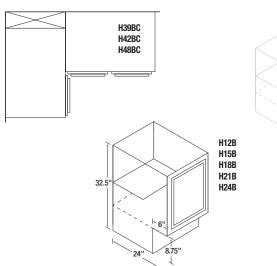


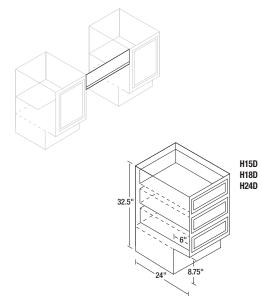
#### **Handicapped Design Cabinets**

Handicapped design cabinets include:

- Height of 32.5"
- Toe Kick is 8.75"
- No drawers







### **Universal Design Cabinets**

Universal design cabinets include:

- Height of 32.5"
- Standard 4" Toe Kick

